the trades best kept secret...

COMP DOOR

Doors beyond compare



CONTENTS

- Whitmore 4 5 6 7 Elmhurst Highbury Middleton 2 8 Middleton 4 9 Winslow 1 10 Winslow 3 Buxton 12 Grafton 13 Aston 14 15 Walcot Harlington Axwell
- 16 17 Hatton 18 Brampton 19 Cornwall 20 Richmond
- 21 22 Somerset Mowbray
- 23 24 Abercorn
- Fife
- 25 26 Clifton Montrose
- 27 Sussex
- 28 York
- 29 29 Rutland
- Sutherland
- 30 Kent
- 31 Hamilton
- 32 Westminster Wellington Bedford
- 33 34
- 35 Solid Designs
- Composite Door Styles Complimentary Frames Hardware 36 37
- 38
- 40 Frames, Thresholds & More
- 41 42 43 Backing Glass & Door Colours
- Locking & Security
 Composition of a Comp Door



Welcome Home

Why choose Comp Door?

At Comp Door, we hand-craft all of our composite doors here in the UK, to the highest specifications and security standards to provide your home with unrivalled protection and thermal efficiency.

A Comprehensive set of features

- Over 250 colour combinations inside & out
- 48mm solid timber core
- Outstanding 1.4 W/m2K U-Value
- Highly advanced secure locking system
- PAS-24: 2022 & Secure by Design available
- ABS security cylinder as standard



















Vhitmore Glaze Colour - Black Glass - Matrix

ATimeless Classic

It's the most popular door style in the UK for a reason because it works with just about every house type. 20 Decorative Glass Options



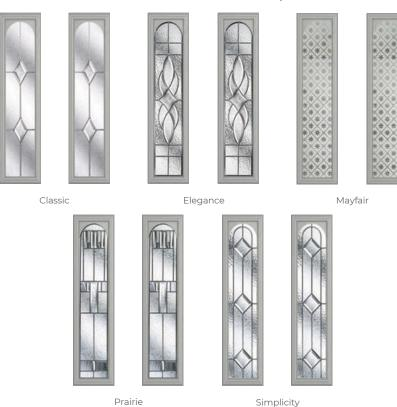
Build your own door at www.thetradevillage.co.uk



An Elegant Twist

Similar to the Whitmore but with an elegant twist, the Elmhurst offers a softer look with curved arch glazing.

5 Decorative Glass Options





Colour - Agate Grey Glass - Elegance

Learn more about these styles at www.thetradevillage.co.uk

Highbury





6

Traditional Edge

The Highbury is a truly traditional design with an edge, incorporating clean, crisp glazing angles for a classic style.

3 Decorative Glass Options




Build your own door at www.thetradevillage.co.uk



Majestic Masterpiece

The Middleton door complements authentic Edwardian and Georgian architecture with the option to include glazing in the top panels.

11 Decorative Glass Options





Learn more about these styles at www.thetradevillage.co.uk

Red

Schwarzbraun





Colour - Black Glass - Dorchester

8

Classical Elegance

Following in the Middleton theme, this door gives the option of letting in more light with the inclusion of 4 glazing panels.

8 Decorative Glass Options



Build your own door at www.thetradevillage.co.uk



Classically Curved

The Winslow features an eye-catching half-moon panel that can either be solid or glazed for the desired effect.

13 Decorative Glass Options





Colour - Duck Egg Blue Glass - Refl ections

Learn more about these styles at www.thetradevillage.co.uk

Foiled

White





Colour - Blue Glass - Victorian Border

Shapely Designs

Bring in more light by adding additional glazing panels to your door. Choose from nine striking designs.

9 Decorative Glass Options



Build your own door at www.thetradevillage.co.uk

10



Creative Versatility The Buxton's versatile design means the overall appearance can

be totally transformed with whichever glazing you choose. 14 Decorative Glass Options





Beaumont







Elegance



Horizon





Kensington



Linear





Numbers

additional designs available

Blinds In Glass



Prairie

Diamond Cut



Refl ections



Simplicity



Victorian Border

Colour - Red Glass - Beaumont

Buxton

Foiled

Learn more about these styles at www.thetradevillage.co.uk

Foiled White





Grafton Colour - French Grey Glass - Diamond Cut

12

Artistically Arched

Enhance the curve of this glazed panel with your choice of ten compelling glazing options. 10 Decorative Glass Options





Refl ections

Prairie





Victorian Border







Zinc Star

Build your own door at www.thetradevillage.co.uk



Stylishly Sleek

This confi dent and simple door makes a stylish addition to any home. Available solid or glazed with ten glass options, the Aston is a door you can count on.

10 Decorative Glass Options





Colour - Anthracite Grey Glass - Victorian Border

Learn more about these styles at www.thetradevillage.co.uk



Foiled

Rosewood

Red




Colour - Green Glass - Refl ections

14

Beautifully Bright

The Walcot door offers a large and bright glazing panel, similar to the Hatton but giving space to include accessories such as a letterbox.

10 Decorative Glass Options



Build your own door at www.thetradevillage.co.uk



harlington

Stately Styling

With its glazing aperture set high above long elegant solid panel detailing, the Harlington adds an aspect of grandeur to your home.

11 Decorative Glass Options





Colour - Black Glass - Caledonian Rose

Learn more about these styles at www.thetradevillage.co.uk

Foiled

White

Schwarzbraun



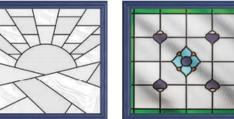


16

Strikingly Bold The strikingly square glass of the Axwell makes a bold

The strikingly square glass of the Axwell makes a bold statement for your home.

9 Decorative Glass Options





Edwardian





Art Deco



Dorchester





Victorian Border

New Orleans

Numbers additional designs available

Oak Park

olds Carr and

Build your own door at www.thetradevillage.co.uk



Let In The Light

Perfect for dark or smaller hallways, the Hatton offers maximum opportunity to let in the light with its full panel glazing.

3 Decorative Glass Options





Colour - Agate Grey Glass - Vale

This door is available with or without grooves

Learn more about these styles at www.thetradevillage.co.uk

Foiled

Schwarzbraun





Cottage Character

The classic cottage style of the Brampton door is available in a traditional solid option as the Norfolk door or add square glazing to achieve the visual effect you desire.

7 Decorative Glass Options



This door is available with or without grooves

Build your own door at www.thetradevillage.co.uk



Nautical Appeal

A quirky take on the cottage style of door, the diamond shaped glazing of the Cornwall creates a nautical look and can be personalised with one of seven tasteful glass designs.

7 Decorative Glass Options





Colour - Duck Egg Blue Glass - Bullseye

This door is available with or without grooves

Learn more about these styles at www.thetradevillage.co.uk

Foiled

White

Schwarzbraun





Colour - Chartwell Green Glass - New Orleans

This door is available with or without grooves

Build your own door at www.thetradevillage.co.uk

Modern Twist

The Richmond design can be complemented with our stainless-steel bar handle for a truly contemporary look.

7 Decorative Glass Options



White

Cream

Foiled White bble rey Agate Grev Slate Grey

Anthracite

French

Schwarzbraun

Black

Duck

gg

Blue

Green

Chartwell


Red Foiled

Foiled Irish Oa



West CountryCharm The rectangular glazing is the perfect companion to the

sleek linear grooves of the Somerset door. 9 Decorative Glass Options





This door is available with or without grooves

Learn more about these styles at www.thetradevillage.co.uk

Foiled

Refl ections

Simplicity

Schwarzbraun

Victorian

Zinc Star






Freedom of Choice

The design of the Mowbray offers an extended and versatile selection of glazing styles, giving you more freedom of choice to design your perfect door.

20 Decorative Glass Options



This door is available with or without grooves

Build your own door at www.thetradevillage.co.uk


White Cream Foiled White Grey Grey Anthracite Slate French Grey Schwarzbraun Black Duck Egg Blue Green Chartwell Red Foiled Rosewood Irish Oak Golden Oa



Contemporary Look

This highly-desirable contemporary door style works well with either our standard range of handles or upgrade to our range of stainless-steel bar handles.

12 Decorative Glass Options





Colour - Anthracite Grey Glass - Matrix

This door is available with or without grooves

Foiled

Learn more about these styles at www.thetradevillage.co.uk

Foiled

Schwarzbraun

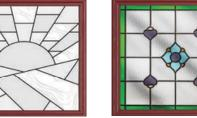




Homely Feel

Our Fife door style sits comfortably in either a classic or contemporary setting. Use one of our nine glazing options to make the right statement about your home.

9 Decorative Glass Options











Art Deco

Dorchester

Edwardian

Kensington

Mayfair







New Orleans

Numbers additional designs available

Oak Park

Victorian Border

This door is available with or without grooves

Build your own door at www.thetradevillage.co.uk 24

Foiled Foiled Schwarzbraun White Cream Blue Green Red White



A Fitting Design This highly-desirable contemporary door style works well

with either the standard or traditional range of handles. 14 Decorative Glass Options





Beaumont



Blinds In Glass



Diamond Cut



Elegance



Horizon





Kensington



Linear





Numbers

additional designs available









Simplicity

Victorian Border

Clifton Colour - French Grey Glass - Elegance

This door is available with or without grooves

Foiled

Learn more about these styles at www.thetradevillage.co.uk





Colour - Anthracite Grey Glass - Greenwich

Foiled

White

This door is available with or without grooves

Build your own door at www.thetradevillage.co.uk

Designer Flair

With its leading-edge design, our Montrose door uses glazing to bring a touch of sophistication to your home.

6 Decorative Glass Options



Sticks



White

Kensington

Victorian Border



Completely Desirable The head-turning visual impact of the Sussex leaves an

impression that is built to last. 7 Decorative Glass Options





Colour - Agate Grey Glass - Aurora

This door is available with or without grooves

Learn more about these styles at www.thetradevillage.co.uk

Schwarzbraun

Blue





York Colour - Slate Grey Glass - Kensington

28

This door is available with or without grooves

Build your own door at www.thetradevillage.co.uk

Kensington

Masterline

Victorian Border

Strength in Style
Our York door pairs perfectly with classic or modern

door furniture, such as traditional or bar handles.
5 Decorative Glass Options

Aurora

Greenwich





Full LengthGlamour It doesn't get any more contemporary than the modern design of

our Rutland door taking advantage of full-length glazing.

11 Decorative Glass Options



Sutherland Colour - Golden Oak Glass - Linosa

Sutherland

An offset glazed variation of the Rutland door.





Colour - Blue Glass - New Orleans

These doors are available with or without grooves

Learn more about these styles at www.thetradevillage.co.uk






The All Rounder

The Kent door really is unique with its glazing design almost going full circle. This style looks equally good with one of the comprehensive glass designs as it does with simple satin glass.

11 Decorative Glass Options



Zinc Star

Colour - Chartwell Green Glass - Classic

30

This door is available with or without grooves

Build your own door at www.thetradevillage.co.uk

White Cream Foiled White Grey Grey Anthracite Slate French Grey Grey Black Duck Egg Blue Green Chartwell Red Foiled Rosewood Irish Oak Golden Oa



Visual Variety

The seven decorative glass options available on the Hamilton door gives a variety of style effects from retro and heritage to a more modern look.

7 Decorative Glass Options





Colour - French Grey Glass - Sticks

This door is available with or without grooves

Learn more about these styles at www.thetradevillage.co.uk

Foiled

White

Blue

westminster





Westminster Colour - Black Glass - Diamond Cut

Distinguished Design

Offering one of the largest ranges of decorative glazing options, you can distinguish the design of your Westminster door to suit your property.

15 Decorative Glass Options



Build your own door at www.thetradevillage.co.uk

32



Magnificent Duos

The Wellington utilises two glazing panels for double visual impact. Combined with a large range of decorative glass options, the Wellington can be adapted to suit almost every style.

15 Decorative Glass Options





Wellington Colour - Blue Glass - Mayfair

This door is available with or without grooves

Learn more about these styles at www.thetradevillage.co.uk

Foiled

Blue





Bedford Colour - Anthracite Grey Glass - Victorian Border

34

Great Lengths

We've gone to great lengths to offer this contemporary style door featuring full length glazing which works well when paired with both art deco and modern styles.

12 Decorative Glass Options



Build your own door at www.thetradevillage.co.uk



Uncompromising Strengths This solid panel collection exudes all the strength and

This solid panel collection exudes all the strength and character of the entire CompDoor range of styles.



Learn more about these styles at www.thetradevillage.co.uk

composite DOOR STYLES



French Doors

Double up the impactwith our new French door range! For wider entrances, this style makes the perfect statement. Available in all our composite doors styles, with all the usual design options.



Stable Doors

Opt for a more traditional look with our new stable door range*.

This unique style makes a great multi-functional entrance door.

Choose from a wide selection of our composite doors for a stunning farmhouse style split door.



*not available with auto-fi re multi-point lock



complimentary frames

Arched Frames

Complete the beauty of an arched frame with a composite door insert for a classic focal point to the front of your home.

Our arched frames are perfect for original brickwork arches.

Available in any of our composite door styles.



Side Panels


Glazed side panels or matched side panels make great impacts to your homes entrance. Matched side panels are available in over 15 door styles, and matched to your specification. Glazed side panels are available in a large variety of glass styles.





Comprehensive Door Furniture Range

CompDoor's standard range of high-quality handles, escutcheons and letterplates are taken from Fab & Fix's Balmoral and Architectural ranges, perfectly crafted to be functional, safe and look great.



The Heritage range has also been traditionally styled. The Balmoral range has a classic look, while the Architectural range is modern and contemporary by design. All handles have been designed to be ergonomic and sturdy and fully suited for the perfect fi nishing touch to your door.











premium HARDWARE



BLU TM

316 Marine Grade

Stainless Steel

Our Coastal range of handle, knocker and letterplate upgrades have been designed for enhanced performance and durability and are arguably the best quality on the market.

The BLU range of suited

hardware is made from 316 marine grade stainless steel, compared to the industry-standard of 304, giving it the best long-term resistance to corrosion in coastal locations, supported by a 'best in class' lifetime guarantee.




FRAMES, THRESHOLD & MORE



Frame Colours



Outer Frame Options



InvisiEdge Colours

Our technically advanced InvisiEdge system gives a seamless colour edge to the door faces maintaining perfect aesthetics whilst ensuring up to 100% moisture resistance.

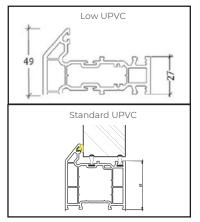
White InvisiEdge comes as standard. We utilise brown or caramel to compliment Rosewood, Oak and Irish Oak. Grey InvisiEdge compliments Anthracite Grey, Schwarzbraun and Black doors.

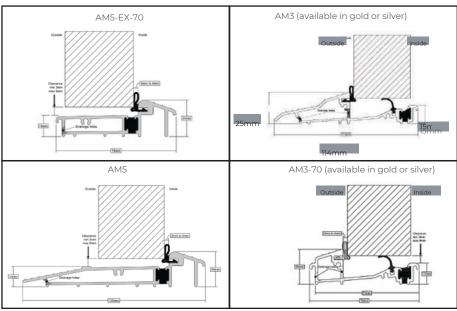


Brown

Thresholds

Our six threshold choices include standard uPVC or two aluminium options.








BACKING GLASS & Door colours

Complementary Backing Glass With thirteen different patterns to choose from, there is always a style to suit.



Autumn

Door Colours

Over 18 stunning colours available, in any combination inside and out, there is an option for everyone.

Our striking range has a woodgrain effect unique to Comp Door - we think you'll agree, its completely unmatched in quality.



locking & Security



Complete Security



We've partnered with UK security experts to bring their expertise in product design, manufacturing and testing to produce a composite door with optimal security and performance.

Each CompDoor also comes fitted with the very latest in auto-fire multi-point lock engineering. This multi deadbolt has been rigorously tested to over 50,000 cycles and is fully compliant to PAS-24 security standards. The mechanism automatically engages when the door is closed, with no need to lift the handle, for optimal security and to minimise movement.

High Security Barrels

Active Snap Protection

When attacked, a hidden pin within the hardened Molybdenum cam fi res into action to create a barrier that would-be intruders can't get past.

Multi-Layerec Protection

ABS cylinders feature advanced technology to combat against snapping, picking, drilling and bumping.

Tried & Tested

ABS 3 star rated cylinders are approved by the Police Security Association, passing with the Sold Secure Diamond grade recognised as the highest security standard UK locks can conform to.

Lock Positioning



An automatic multi-point locking system featuring a four self-locking deadbolt latch to provide additional security.



Heritage Auto-Fire

Lock

The aesthetics of a traditional rim latch positioning, but incorporates the latest high security auto-fi re technology.



THAT MEANS IF AN INTRUDER BREAKS INTO YOUR HOME AS A RESULT OF SNAPPING THE CYLINDER, ABS WILL PAY£2000

The composition of a COMP DOOR

COMP

DOOR

Market-leading TriSeal frame for better weatherproofing and performance.

Premium cross-laminated Albasia Falcata timber core that is thermally efficient and offers maximum security.

Advanced InvisiEdge system for a seamless

colour edge to the door faces.

Revolutionary, highperformance CoolSkin technologyto withstand extreme temperature changes and maintain optimum performance. Fitted with the renowned ABS anti-snap diamond rade cylinder as standard, for ultimate defence.

Industry-leading U-value of just 1.4 W/m2K – the first solid timber composite door to achieve this!

Latest multi-latch deadbolt auto-lockfrom Avantis, fully compliant to PAS-24: 2016 security standards, for ultimate performance and peace of mind.

Unique core combined with auto-fi re lock as

standard, is designed to minimise thermal movement.



COMP DOOR

Design your perfect door at

www.thetradevillage.co.uk